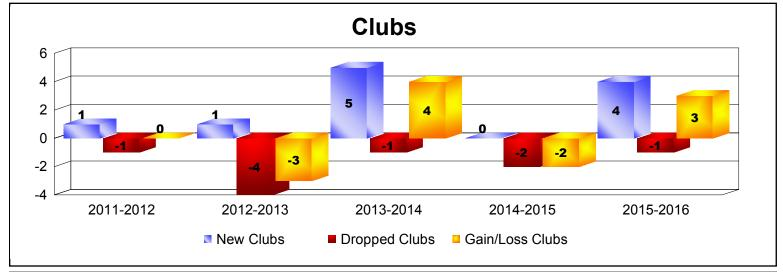
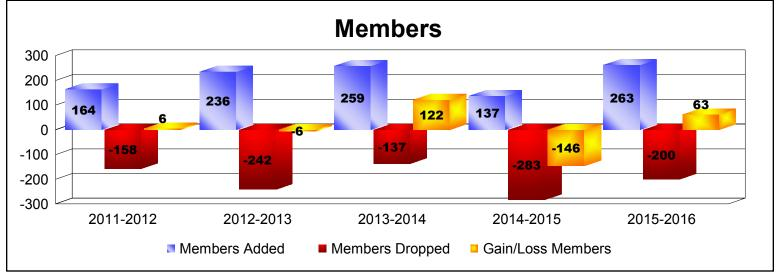
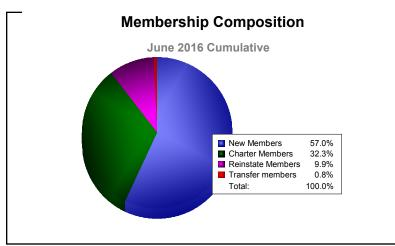
District F 4

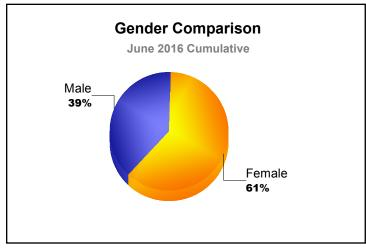
As of June 2016 Cumulative

Year	New Clubs	Dropped Clubs	Gain/ Loss Clubs	New Members	Charter Members	Reinstate Members	Transfer Members	Total Member Added	Total Members Dropped	Gain/ Loss Members
2011-2012	1	-1	0	97	46	17	4	164	-158	6
2012-2013	1	-4	-3	162	48	20	6	236	-242	-6
2013-2014	5	-1	4	131	117	10	1	259	-137	122
2014-2015	0	-2	-2	126	4	5	2	137	-283	-146
2015-2016	4	-1	3	150	85	26	2	263	-200	63
Average	2	-2	0	133	60	16	3	212	-204	8









MBR0065 Page 1 of 1 9/15/2016 10:46:38AM